Dr. Kenneth R. Hamilton, Superintendent

Dr. Jeff Gorman, Deputy Superintendent

Dr. Waveline Bennett-Conroy, Assistant Superintendent for School Improvement

Joe McGrath, Technology Administrator

### Parent Learning Module # 3

**Understanding Our Virtual Learning** 

**Platforms** 

Thursday, October 15th

6:00 -7:30 pm













www.mtvernoncsd.org



### **Topics for Tonight**

### **COVID Questionnaire**

Parent/Student Access & Support (where to find what you need)

Classlink- The Mount Vernon Portal - MVP

### **Schoology Overview**

Seesaw


**I-Ready** 

Office 365 & Immersive Reader



Mary Lynn Collins-Callanan











### Required Daily Covid Questionnaire

Every morning that your child is scheduled to physically attend school, you should receive an email with a link to complete the form.



Wed 10/14/2020 2:04 AM

Mount Vernon City School District <noreply@edvistas.com>

Please complete your daily COVID Quick

**Your Email** 

As part of our district-wide commitment to health and safety, all staff members of the Mount Vernon City School District must complete this online self-screening form and submit it each day before arriving to work.

Complete this QuickScan to report symptoms of COVID-19, any exposure to individuals infected with COVID-19, or a positive COVID-19 test.

Click on your name in below to answer the questions.

Link with your child's name





### **COVID-19 Mandated Daily Screening**

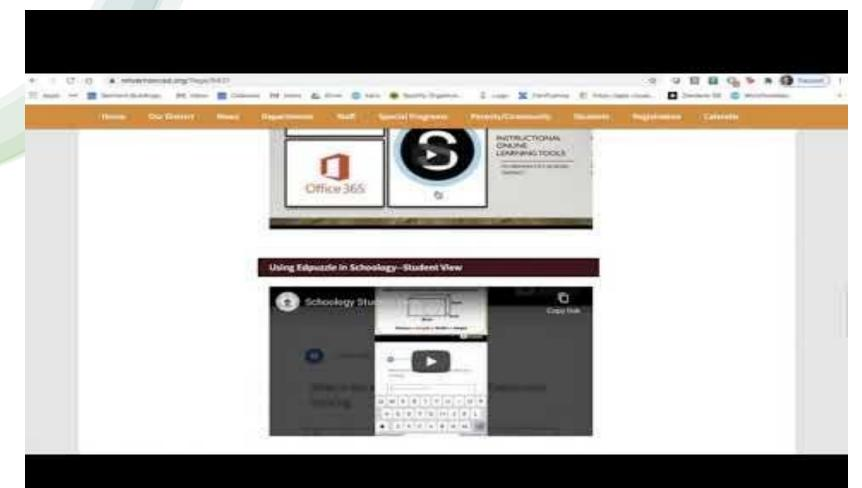
Per guidance from the Governor's Office regarding Phase 4 - re-openings, mandatory daily health screenings are required to be completed DAILY by any employee, vendor or visitor entering a school facility. Please complete the following survey. If your response is "yes" to ANY of the below questions, **DO NOT ENTER THE BUILDING.**Contact your Supervisor immediately. Your answers will be reviewed by the school nurse and district administration daily in order to ensure full compliance with the Governor's regulations.

\*All fields are required



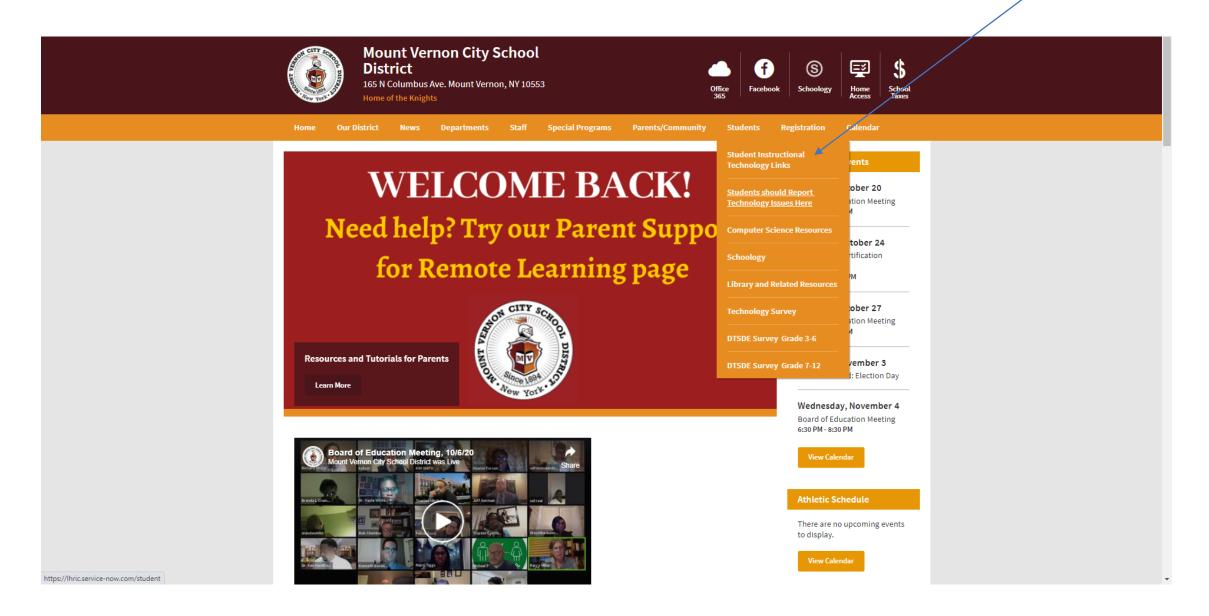







Parent Support for Remote Learning & Technical Issues

### Where to find Student Software



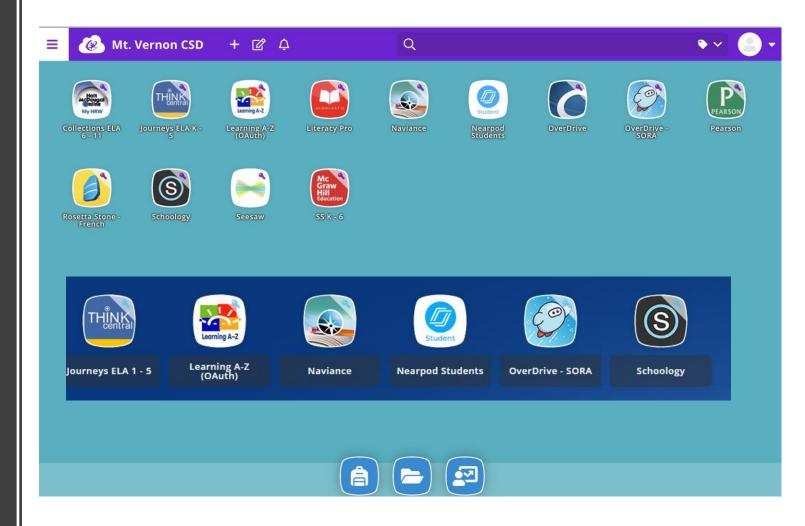






# Logging in! Learning about Single-Sign On

# Classlink (MVP)





## Launchpad

The launchpad gives you single sign-on to all your apps and resources from any device.







## Elementary Programs

Wixie	Multiple	PreK-1
Water <mark>fo</mark> rd Early Learning	Math/Science/Reading	PreK-1
Seesaw	Multiple	PreK-1
Overdrive	Library	PreK-5
Schoology	Multiple	PreK-5
Office365/Immersive Reader	Multiple	PreK-5
Learning A-Z	Reading/ELA	PreK-5
Pearson Envision	Math	K-5
Discovery Education	Science	K-5
McGraw Hill	Social Studies	K-5
Learning.com	Technology	K-5
Think Central Journeys	ELA	1-5
I-Ready Assessment & Instruction	Reading/Math	2-5





# Middle/High School Programs

I-Ready Assessment & Instruction	ELA/Math	6-10
Pearson Envision	Math	6-10
My HRW Collections	Social Studies	6-11
Discovery Education	Science	6-11
Ed	ELA	6-11
Rosetta Stone	Language	6-11
Castle Learning	Language	6-11
Document Based Question (DBQ)	Social Studies	6-11
Overdrive	Library	6-12
Schoology	Multiple	6-12
Naviance	Guidance	6-12
Office365/Immersive Reader	Multiple	6-12

Schoology LMS
Dana Unger, Professional
Developer

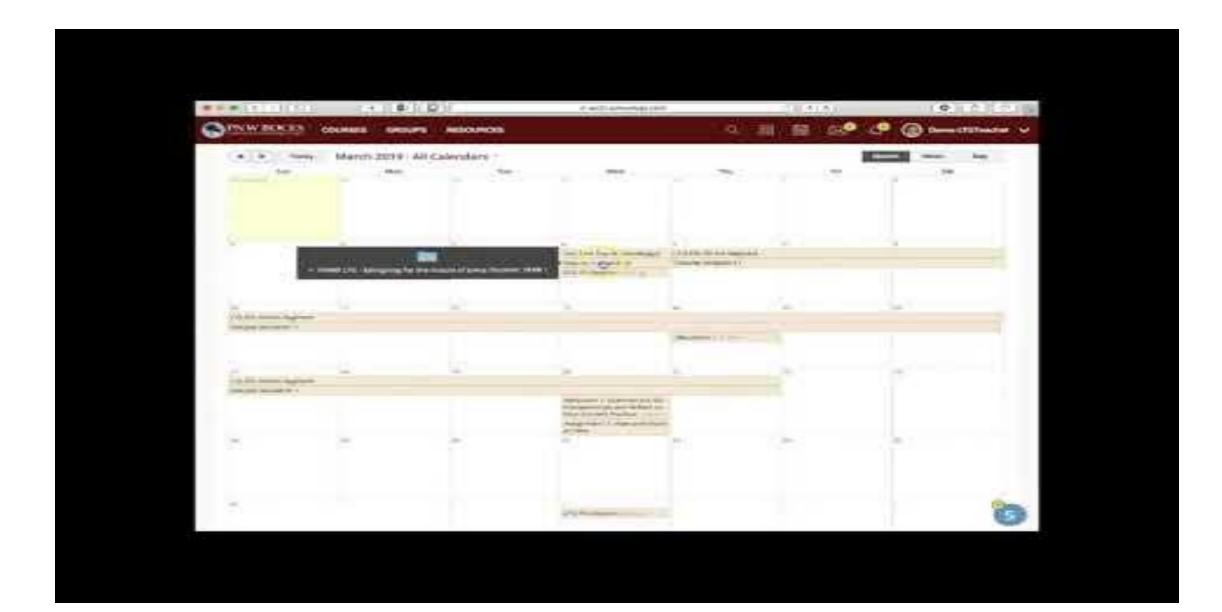
**Grades PreK-12** 





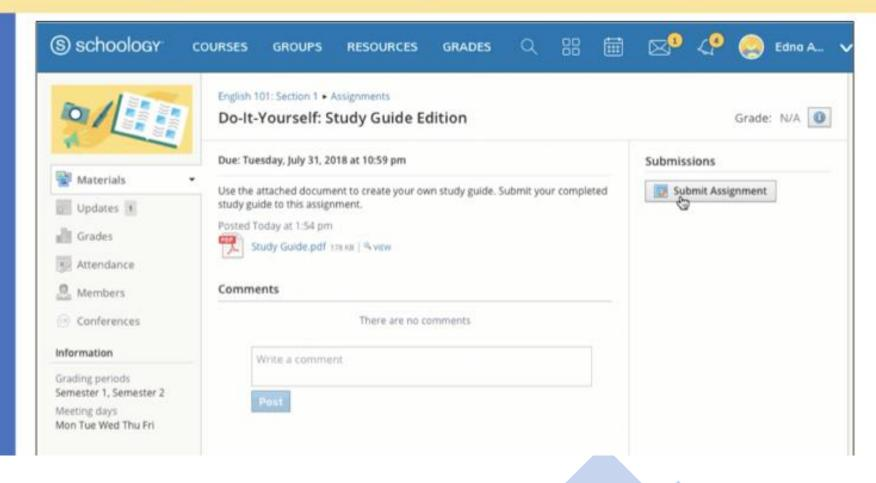
# What is Schoology and How Does Your Child Use it?

- Number one application for accessing school material (Grades 2-12)
- Schoology is a learning management system (LMS) that has all the tools your child needs to create engaging content, design lessons, and assess student understanding.
- Access Calendar and Courses
- View materials and participating/handing in work via discussions and assignments
- Message teachers
- Notifications



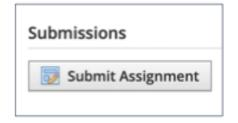
# Submit Assignment (Student)

Students simply click the SUBMIT ASSIGNMENT button to begin.



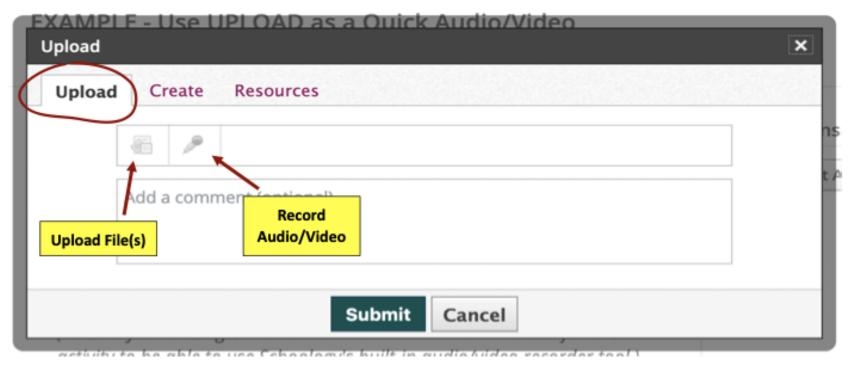
# Submit Assignment Options

via Web browser on laptop/computer



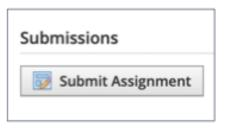
### **UPLOAD TAB**

- use built-in audio/video recorder
- attach a file



# Submit Assignment

**Options** 



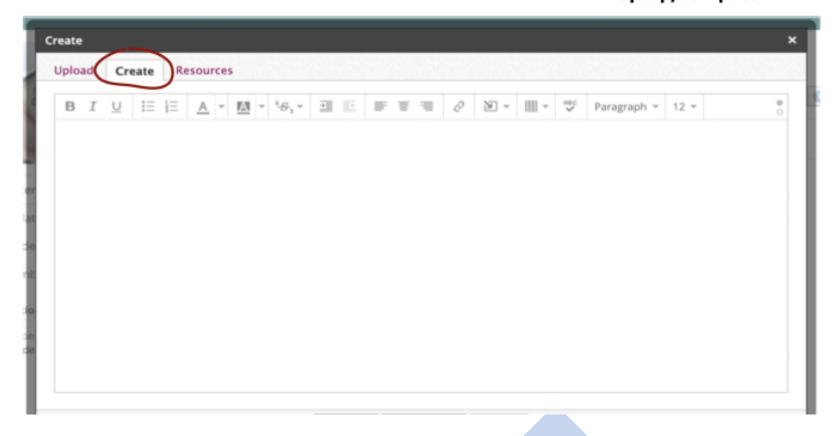
### **CREATE TAB**

Copy/paste written text (e.g. quick write, reflections, even full essays).

### Can include:

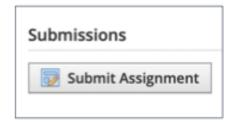
- +--+ limber (manage an

via Web browser on laptop/computer

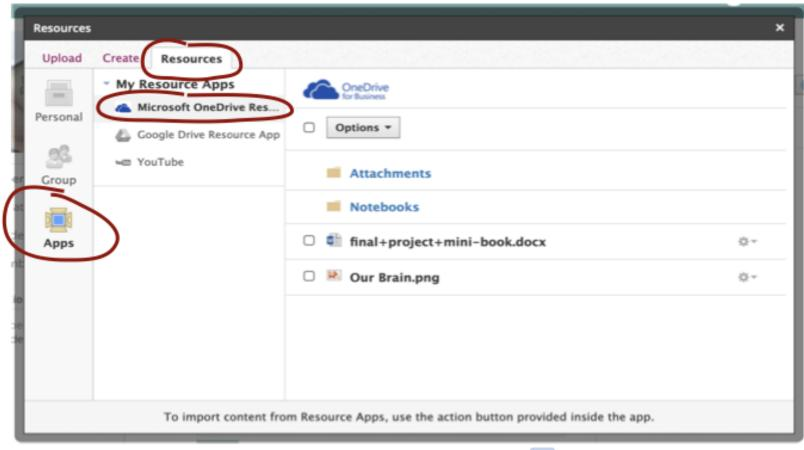


# **Submit Assignment**

**Options** 



Turn in something from "my OneDrive" (doc, ppt, excel, video, pdf, any type of file) via Web browser on laptop/computer





INFO

Rating

Excellent

Excellent

Excellent

EXAMPLE - Use CREATE as a "Quick Write" Assignment

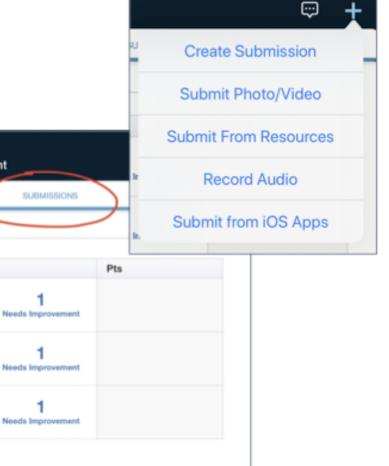
3

Good

Satisfactory

Satisfactory

Satisfactory



via SGY Mobile App

(iPhone/iPad)

### SUBMISSIONS tab

• Tap blue +

Your Submissions

■ Search 8:05 AM Thu Apr 16

Grade

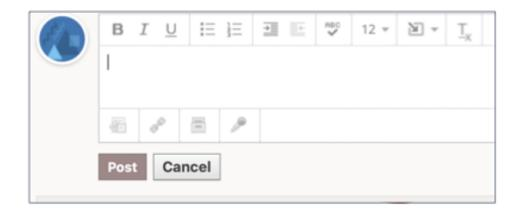
Criteria

Correct Formatting ()

Answered Completely (1)

Unique Thought (1)

# Post to a Discussion



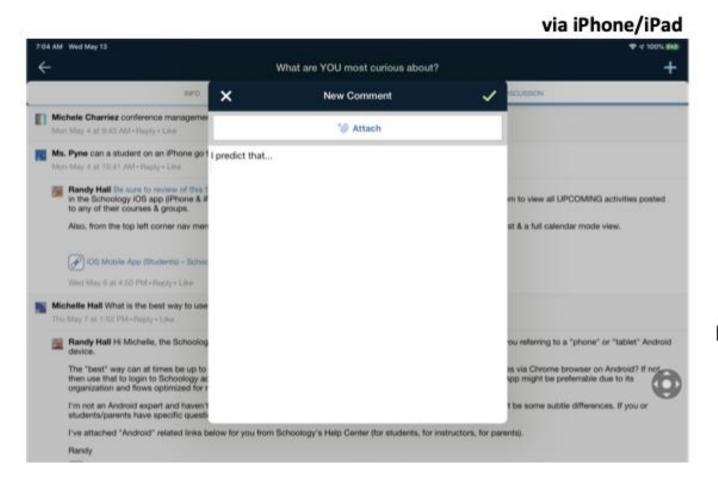
### POST a COMMENT BOX

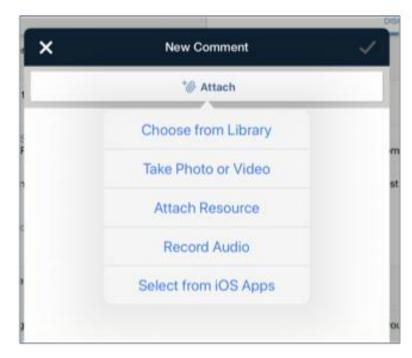
- type a written post
- attach a file or picture
- use built-in audio/video recorder
- get something from my OneDrive or Google Drive (Resources > Apps).

### via Web browser on laptop/computer



# Post to Discussion






#### POST a COMMENT BOX

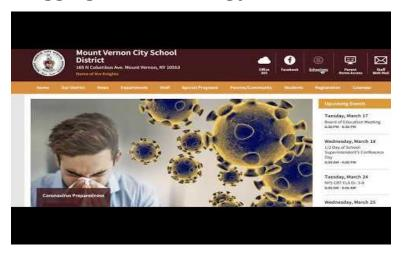
- type a written post
- attach a file or picture
- use built-in audio/video recorder
- get something from my OneDrive or

Schoology
Parent
Accounts
(coming soon)

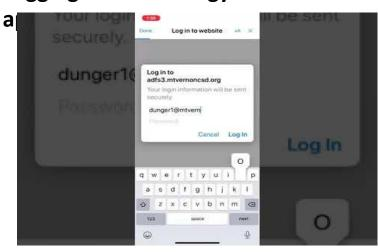


### Helpful Videos—videos will also be on Parent Support Page!

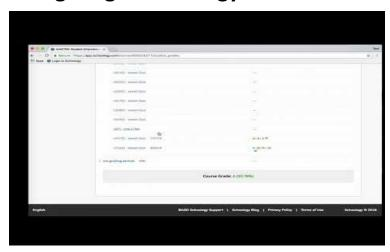
### **Logging into Schoology via web browser**



**Logging into Schoology via mobile** 

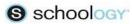


**Navigating a Schoology Course** 



**Submitting Assignments in Schoology** 

Submitting Assignments (Student View)



Using the Schoology iOS app

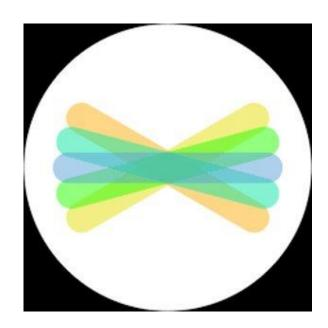


### **Working with Edpuzzle in Schoology**



Seesaw Learning
Management
System
Sean Rowan, Sr.
Facilitator

**Grades PreK-1** 





### WHY?

- User Friendly
- Allows young learners to work independently

Seesaw

## We are going to:



Login into seesaw

\*\*Review assignments\*\*

Access the Seesaw Family App

Communicate through Seesaw

What does Seesaw look like for your child?

- Provides a daily look at your child's work
- Interactive lessons that your child responds to and can learn from
- PARENT app separate from your child's login

Access Seesaw with district provided iPad for PreK through grade 1



#### Post to Student Journal



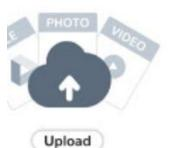




Drawing













Link

# Assignments & Tools



# Seesaw Family App







Assessment & Instruction in Reading and Math Raheela Baig, Sr. Facilitator

i-Ready\(\)

**Grades K-10** 

# What is i-Ready?



DIAGNOSITC

Online Instruction

Teacher <u>Led Instruction</u>

# Why take the i-Ready Diagnostic?

### Remember, the Diagnostic helps us:



Find out what you know

 Understand what you are ready to learn

 Make the best use of your learning time

## How does the Diagnostic work?

i-Ready is adaptive. This means the questions change based on your answers to earlier questions. You will see questions you won't know how to answer. That is okay!

Some questions will be . . .







## **Helpful Tips**



Take your time and do not rush.



Read each question and answer choice carefully.



If you get a question you have not learned yet, try your best. Like school, your teacher and family cannot help!



For Math—Show your work on paper for every problem.



For Reading—Read each passage carefully, and reread the passage when necessary.



Check your work before going to the next question.





After the Assessment *i-Ready Personalized Instruction* 

#### **Online Lessons**



If you try your best on the Diagnostic, online lessons will match what you need to learn.



#### **TAKE AWAY**

The *i-Ready Diagnostic* provides information to your child's teacher(s) so they can best meet his/her needs.

Helps your child by creating a great testing environment but don't help them on the assessment!

Use the support resources available on our support sites for families.

## Microsoft Office 365

Mae Isaac Technology Support Specialist, LHRIC

**Grades PreK-12** 



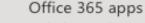


Office 365: Free for Students!



- Did you know your student is able to install Office 365 applications on up to 5 devices, including cell phones and personal computers?
- Simply log in to Office 365 via the MVCSD website and click "Install Office" to add to your device.


Install Office



Includes Outlook, OneDrive for Business, Word, Excel, PowerPoint, and more.

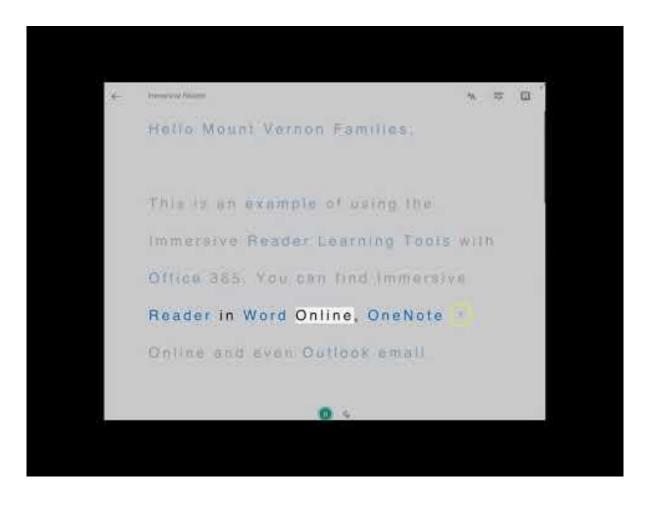
Other install options


Select a different language or install other apps available with your subscription. Office 365
Applications
Include:



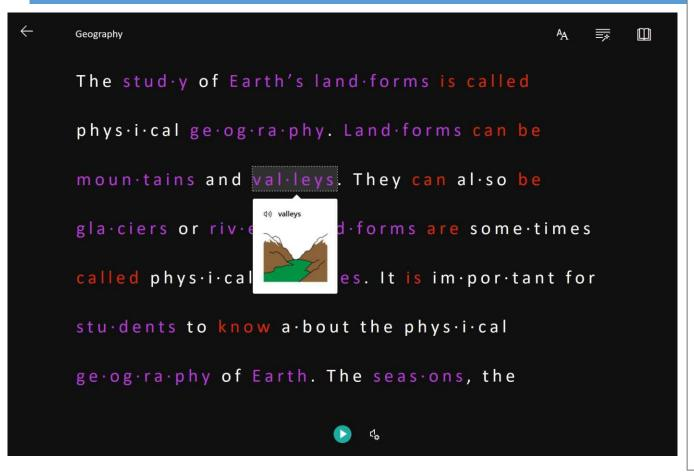
#### Microsoft Immersive Reader







# Microsoft Immersive Reader



- Provides reading support with online documents and select applications
- Student can use Word Online to cut/paste text for Immersive Reader
- Supports Include:
  - Font and Color adjustment for visual needs
  - Line Focus
  - Audio support by word or document
  - Picture dictionary
  - Translation by word or document with audio support for pronunciation



Applications with Immersive Reader



Coming Soon!





## Microsoft Learning Tools Availability

Read Aloud & word/line highlighting	OneNote Desktop	OneNote Online	OneNote App	OneNote iPad	OneNote Mac	Word Online	Word Desktop	Word Mac	Word iPad	Outlook Web	Outlook Desktop	Teams	Flipgrid	Office Lens	Edge browser
Spacing and Font Size	OneNote Desktop	OneNote Online	OneNote App	OneNote iPad	OneNote Mac	Word Online	Word Desktop	Word Mac	Word Ipad	Outlook Web	Outlook Desktop	Teams	Flipgrid	Office Lens	Edge browser
Page Colors	OneNote Desktop	OneNote Online	OneNote App	OneNote iPad	OneNote Mac	Word Online	Word Desktop	Word Mac	Word iPad	Outlook Web	Teams	Flipgrid	Office Lens	Edge Browser	
Syllables	OneNote Desktop	OneNote Online	OneNote App	OneNote iPad	OneNote Mac	Word Online	Word Desktop	Outlook Web	Teams	Flipgrid	Edge Browser				
Line Focus	OneNote Desktop	OneNote Online	OneNote App	OneNote iPad	OneNote Mac	Word Online	Word Desktop	Outlook Web	Teams	Flipgrid	Edge Browser				
Parts of Speech	OneNote Desktop	OneNote Online	OneNote App	OneNote iPad	OneNote Mac	Word Online	Outlook Web	Teams	Flipgrid	Edge Browser					
Translation	OneNote Online	OneNote App	OneNote iPad	OneNote Mac	Word Online	Outlook Web	Teams	Flipgrid							
Picture Dictionary	OneNote Online	OneNote App	OneNote iPad	OneNote Mac	Word Online	Outlook Web	Teams	Flipgrid						)) 	
Dictation	OneNote Desktop	OneNote App	OneNote Online	Word Desktop	Word Online	Outlook Desktop									
Math & Equation Support	OneNote Online	OneNote App	Word Online												

Deployment Guide: <a href="http://aka.ms/InclusiveDeployment">http://aka.ms/InclusiveDeployment</a>

#### Help Videos

